
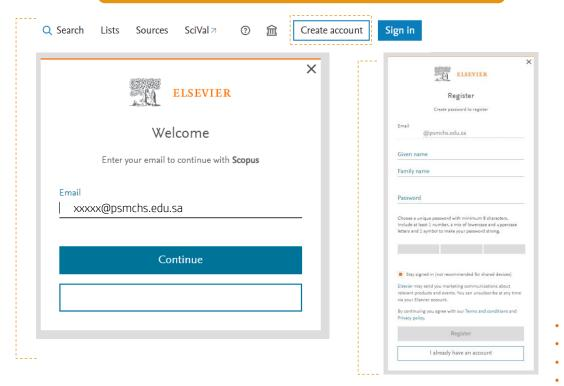


Dear Faculty Members and Researchers, To access the Scopus database, kindly follow the steps:

- Go to the Library's website home page http://library.psmchs.edu.sa/
- Choose <u>E-Resources</u> then (<u>Scopus</u>)
- 3. You will be redirected to Scopus Database




4. Click to create an account with your College email (your name and password). Choose Stay signed in, then Click register.





Vice Deanship of Postgraduate Studies and Scientific Research Library Affairs Unit

5. Check your inbox, you will receive a welcome email from Elsevier.



- 6. Now your login is **SUCCESSful.**
- 7. You will notice that PSMCHS name is at the top right of the Scopus home page.

